ZANEEN

ZERO ROUND SUSPENSION

D81630-30K-TIM

PROJECT	
ТҮРЕ	
NOTES	
QUANTITY	
DATE	

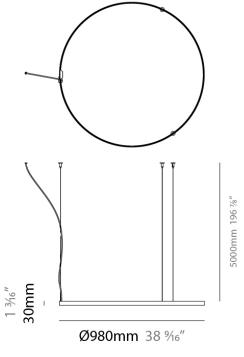
GENERAL Series: Zero Shapes Subseries: Zero Round Brand: Panzeri Division: Design Mounting Type: Suspension Mounting Location: Ceiling Subcategory: Pendant PHYSICAL Shape: Round Diameter (mm): 970 Diameter (in): 38 ³/₁₆ Height (mm): 30 Height (in): 1 ³/₁₆ Max. Overall Height (mm): 5030 Max. Overall Height (in): 198 $\frac{1}{16}$ Weight (kg): 1.43 Weight (lbs): 3.15 Fixture Material: Aluminum ELECTRICAL Input Wattage Range: 30 - 49 W Lamp Type: LED Input Wattage (W): 45 Dimming: Non-Dimmable Driver Type: Constant Voltage - Universal Driver Class: Class 2 Input Voltage (V): 120 LED Delivered Lumen Range: 3000 - 4999 lm Color Temperature (°K): 3000 Max. Delivered Lumen (lm): 4079 CRI: >90 CRI Efficiency (%): 82.45 Efficacy (lm/w): 109.93 Lamp Life (hrs): 50000

OPTICAL

Optic°: Diffused

RATINGS AND CERTIFICATIONS

Certified By: CSA Certified to UL and CSA Standards	
IP rating: IP20	



Zaneen Group Inc. © 2024, T 1800-388-3382, F 416-247-9319, www.zaneen.com

Available for International specifications by adding 'INT' at the end of the existing Model #. For assistance on 'custom' specifications, contact zteam@zaneen.com.

D

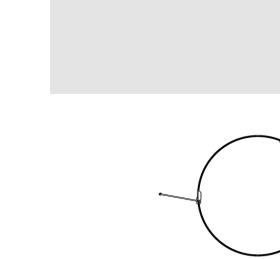
In a constant effort to supply the best product, we reserve the right to change specifications or materials without notice. The most recent specification sheets are found at zaneen.com

ZANEEN_®

ZERO ROUND SUSPENSION

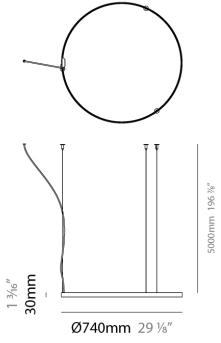
D81636-30K-TIM

GENERAL Series: Zero ShapesSubseries: Zero RoundBrand: PanzeriDivision: DesignMounting Type: SuspensionMounting Location: CeilingSubcategory: Pendant PHYSICAL Shape: RoundDiameter (mm): 730Diameter (in): 28 $\frac{3}{4}$ Height (mm): 30Height (in): 1 $\frac{1}{16}$ Max. Overall Height (mm): 5000Max. Overall Height (in): 196 $\frac{7}{8}$ Weight (kg): 1.12Weight (kg): 2.47Diffuser: opalFixture Material: Aluminum ELECTRICAL Lamp Type: LEDInput Wattage (W): 34Total Output Wattage (W): 34Dimming: Non-DimmableInput Voltage (V): 24 LED Color Temperature (°K): 3000Max. Delivered Lumen (lm): 3710Nominal Lumen (lm): 4500CRI: >90 CRIEfficiency (%): 82.4Efficiency (%): 82.4Efficiency (%): 109.2	
Subseries: Zero Round Brand: Panzeri Division: Design Mounting Type: Suspension Mounting Location: Ceiling Subcategory: Pendant PHYSICAL Shape: Round Diameter (mm): 730 Diameter (in): 28 $\frac{3}{4}$ Height (mm): 30 Height (in): 1 $\frac{3}{16}$ Max. Overall Height (mm): 5000 Max. Overall Height (in): 196 $\frac{7}{8}$ Weight (kg): 1.12 Weight (kg): 1.12 Weight (lbs): 2.47 Diffuser: opal Fixture Material: Aluminum ELECTRICAL Lamp Type: LED Input Wattage (W): 34 Total Output Wattage (W): 34 Dimming: Non-Dimmable Input Voltage (V): 120 Lamp Voltage (V): 24 LED Color Temperature (°K): 3000 Max. Delivered Lumen (Im): 3710 Nominal Lumen (Im): 4500 CRI: >90 CRI Efficiency (%): 82.4	GENERAL
Brand: PanzeriDivision: DesignMounting Type: SuspensionMounting Location: CeilingSubcategory: Pendant PHYSICAL Shape: RoundDiameter (mm): 730Diameter (in): 28 $\frac{3}{4}$ Height (mm): 30Height (in): 1 $\frac{3}{16}$ Max. Overall Height (mm): 5000Max. Overall Height (in): 196 $\frac{7}{8}$ Weight (kg): 1.12Weight (lbs): 2.47Diffuser: opalFixture Material: Aluminum ELECTRICAL Lamp Type: LEDInput Wattage (W): 34Total Output Wattage (W): 34Dimming: Non-DimmableInput Voltage (V): 120Lamp Voltage (V): 24 LED Color Temperature (°K): 3000Max. Delivered Lumen (lm): 3710Nominal Lumen (lm): 4500CRI: >90 CRIEfficiency (%): 82.4	Series: Zero Shapes
Division: Design Mounting Type: Suspension Mounting Location: Ceiling Subcategory: Pendant PHYSICAL Shape: Round Diameter (mm): 730 Diameter (in): 28 $\frac{3}{4}$ Height (mm): 30 Height (in): 1 $\frac{3}{1_{16}}$ Max. Overall Height (mm): 5000 Max. Overall Height (in): 196 $\frac{7}{8}$ Weight (kg): 1.12 Weight (kg): 1.12 Weight (lbs): 2.47 Diffuser: opal Fixture Material: Aluminum ELECTRICAL Lamp Type: LED Input Wattage (W): 34 Total Output Wattage (W): 34 Dimming: Non-Dimmable Input Voltage (V): 120 Lamp Voltage (V): 24 LED Color Temperature (°K): 3000 Max. Delivered Lumen (lm): 3710 Nominal Lumen (lm): 4500 CRI: >90 CRI Efficiency (%): 82.4	Subseries: Zero Round
Mounting Type: SuspensionMounting Location: CeilingSubcategory: PendantPHYSICALShape: RoundDiameter (mm): 730Diameter (in): 28 $\frac{3}{4}$ Height (mm): 30Height (in): 1 $\frac{3}{46}$ Max. Overall Height (mm): 5000Max. Overall Height (in): 196 $\frac{7}{6}$ Weight (kg): 1.12Weight (lb): 2.447Diffuser: opalFixture Material: AluminumELECTRICALLamp Type: LEDInput Wattage (W): 34Total Output Wattage (W): 34Dimming: Non-DimmableInput Voltage (V): 120Lamp Voltage (V): 24LEDColor Temperature (°K): 3000Max. Delivered Lumen (lm): 3710Nominal Lumen (lm): 4500CRI: >90 CRIEfficiency (%): 82.4	Brand: Panzeri
Mounting Location: CeilingSubcategory: PendantPHYSICALShape: RoundDiameter (mm): 730Diameter (in): 28 $\frac{3}{4}$ Height (mm): 30Height (in): 1 $\frac{3}{4_6}$ Max. Overall Height (mm): 5000Max. Overall Height (in): 196 $\frac{7}{8}$ Weight (kg): 1.12Weight (lbs): 2.47Diffuser: opalFixture Material: AluminumELECTRICALLamp Type: LEDInput Wattage (W): 34Total Output Wattage (W): 34Dimming: Non-DimmableInput Voltage (V): 120Lamp Voltage (V): 24LEDColor Temperature (°K): 3000Max. Delivered Lumen (lm): 3710Nominal Lumen (lm): 4500CRI: >90 CRIEfficiency (%): 82.4	Division: Design
Subcategory: PendantPHYSICALShape: RoundDiameter (mm): 730Diameter (in): 28 $\frac{3}{4}$ Height (mm): 30Height (in): 1 $\frac{3}{1_{16}}$ Max. Overall Height (mm): 5000Max. Overall Height (in): 196 $\frac{7}{8}$ Weight (kg): 1.12Weight (kg): 1.12Weight (lbs): 2.47Diffuser: opalFixture Material: Aluminum ELECTRICAL Lamp Type: LEDInput Wattage (W): 34Total Output Wattage (W): 34Dimming: Non-DimmableInput Voltage (V): 120Lamp Voltage (V): 24LEDColor Temperature (°K): 3000Max. Delivered Lumen (lm): 3710Nominal Lumen (lm): 4500CRI: >90 CRIEfficiency (%): 82.4	Mounting Type: Suspension
PHYSICALShape: RoundDiameter (mm): 730Diameter (in): 28 $\frac{3}{4}$ Height (mm): 30Height (in): 1 $\frac{3}{1_{16}}$ Max. Overall Height (mm): 5000Max. Overall Height (in): 196 $\frac{7}{8}$ Weight (kg): 1.12Weight (kg): 1.12Weight (lbs): 2.47Diffuser: opalFixture Material: AluminumELECTRICALLamp Type: LEDInput Wattage (W): 34Total Output Wattage (W): 34Dimming: Non-DimmableInput Voltage (V): 120Lamp Voltage (V): 24LEDColor Temperature (°K): 3000Max. Delivered Lumen (lm): 3710Nominal Lumen (lm): 4500CRI: >90 CRIEfficiency (%): 82.4	
Shape: Round Diameter (mm): 730 Diameter (in): 28 $\frac{3}{4}$ Height (mm): 30 Height (in): 1 $\frac{3}{4_{16}}$ Max. Overall Height (mm): 5000 Max. Overall Height (in): 196 $\frac{7}{8}$ Weight (kg): 1.12 Weight (kg): 1.12 Weight (lbs): 2.47 Diffuser: opal Fixture Material: Aluminum ELECTRICAL Lamp Type: LED Input Wattage (W): 34 Total Output Wattage (W): 34 Dimming: Non-Dimmable Input Voltage (V): 120 Lamp Voltage (V): 24 LED Color Temperature ($^{\circ}$ K): 3000 Max. Delivered Lumen (Im): 3710 Nominal Lumen (Im): 4500 CRI: >90 CRI Efficiency (%): 82.4	Subcategory: Pendant
Diameter (mm): 730 Diameter (in): 28 $\frac{3}{4}$ Height (mm): 30 Height (in): 1 $\frac{3}{16}$ Max. Overall Height (mm): 5000 Max. Overall Height (in): 196 $\frac{7}{6}$ Weight (kg): 1.12 Weight (kg): 1.12 Weight (lbs): 2.47 Diffuser: opal Fixture Material: Aluminum ELECTRICAL Lamp Type: LED Input Wattage (W): 34 Total Output Wattage (W): 34 Dimming: Non-Dimmable Input Voltage (V): 120 Lamp Voltage (V): 120 Lamp Voltage (V): 24 LED Color Temperature (°K): 3000 Max. Delivered Lumen (Im): 3710 Nominal Lumen (Im): 4500 CRI: >90 CRI Efficiency (%): 82.4	PHYSICAL
Diameter (in): $28 \frac{3}{4}$ Height (mm): 30 Height (in): $1 \frac{3}{16}$ Max. Overall Height (mm): 5000 Max. Overall Height (in): $196 \frac{7}{6}$ Weight (kg): 1.12 Weight (lbs): 2.47 Diffuser: opal Fixture Material: Aluminum ELECTRICAL Lamp Type: LED Input Wattage (W): 34 Total Output Wattage (W): 34 Dimming: Non-Dimmable Input Voltage (V): 120 Lamp Voltage (V): 120 Lamp Voltage (V): 24 LED Color Temperature (°K): 3000 Max. Delivered Lumen (Im): 3710 Nominal Lumen (Im): 4500 CRI: >90 CRI Efficiency (%): 82.4	Shape: Round
Height (mm): 30Height (in): $1\frac{3}{1_{16}}$ Max. Overall Height (mm): 5000Max. Overall Height (in): 196 $\frac{7}{6}$ Weight (kg): 1.12Weight (lbs): 2.47Diffuser: opalFixture Material: Aluminum ELECTRICAL Lamp Type: LEDInput Wattage (W): 34Total Output Wattage (W): 34Dimming: Non-DimmableInput Voltage (V): 120Lamp Voltage (V): 24 LED Color Temperature (°K): 3000Max. Delivered Lumen (lm): 3710Nominal Lumen (lm): 4500CRI: >90 CRIEfficiency (%): 82.4	Diameter (mm): 730
Height (in): $1\frac{3}{1_{16}}$ Max. Overall Height (mm): 5000 Max. Overall Height (in): 196 $\frac{7}{8}$ Weight (kg): 1.12 Weight (lbs): 2.47 Diffuser: opal Fixture Material: Aluminum ELECTRICAL Lamp Type: LED Input Wattage (W): 34 Total Output Wattage (W): 34 Dimming: Non-Dimmable Input Voltage (V): 120 Lamp Voltage (V): 120 Lamp Voltage (V): 24 LED Color Temperature (°K): 3000 Max. Delivered Lumen (lm): 3710 Nominal Lumen (lm): 4500 CRI: >90 CRI Efficiency (%): 82.4	Diameter (in): 28 ³ / ₄
Max. Overall Height (mm): 5000 Max. Overall Height (in): 196 $\frac{7}{6}$ Weight (kg): 1.12 Weight (lbs): 2.47 Diffuser: opal Fixture Material: Aluminum ELECTRICAL Lamp Type: LED Input Wattage (W): 34 Total Output Wattage (W): 34 Dimming: Non-Dimmable Input Voltage (V): 120 Lamp Voltage (V): 24 LED Color Temperature (°K): 3000 Max. Delivered Lumen (lm): 3710 Nominal Lumen (lm): 4500 CRI: >90 CRI Efficiency (%): 82.4	Height (mm): 30
Max. Overall Height (in): 196 $\frac{7}{8}$ Weight (kg): 1.12 Weight (lbs): 2.47 Diffuser: opal Fixture Material: Aluminum ELECTRICAL Lamp Type: LED Input Wattage (W): 34 Total Output Wattage (W): 34 Dimming: Non-Dimmable Input Voltage (V): 120 Lamp Voltage (V): 120 Lamp Voltage (V): 24 LED Color Temperature (°K): 3000 Max. Delivered Lumen (lm): 3710 Nominal Lumen (lm): 4500 CRI: >90 CRI Efficiency (%): 82.4	Height (in): $1^{3/16}$
Weight (kg): 1.12 Weight (lbs): 2.47 Diffuser: opal Fixture Material: Aluminum ELECTRICAL Lamp Type: LED Input Wattage (W): 34 Total Output Wattage (W): 34 Dimming: Non-Dimmable Input Voltage (V): 120 Lamp Voltage (V): 24 LED Color Temperature (°K): 3000 Max. Delivered Lumen (lm): 3710 Nominal Lumen (lm): 4500 CRI: >90 CRI Efficiency (%): 82.4	Max. Overall Height (mm): 5000
Weight (lbs): 2.47 Diffuser: opal Fixture Material: Aluminum ELECTRICAL Lamp Type: LED Input Wattage (W): 34 Total Output Wattage (W): 34 Dimming: Non-Dimmable Input Voltage (V): 120 Lamp Voltage (V): 120 Lamp Voltage (V): 24 LED Color Temperature (°K): 3000 Max. Delivered Lumen (lm): 3710 Nominal Lumen (lm): 4500 CRI: >90 CRI Efficiency (%): 82.4	Max. Overall Height (in): 196 $\frac{7}{8}$
Diffuser: opal Fixture Material: Aluminum ELECTRICAL Lamp Type: LED Input Wattage (W): 34 Total Output Wattage (W): 34 Dimming: Non-Dimmable Input Voltage (V): 120 Lamp Voltage (V): 120 Lamp Voltage (V): 24 LED Color Temperature (°K): 3000 Max. Delivered Lumen (lm): 3710 Nominal Lumen (lm): 4500 CRI: >90 CRI Efficiency (%): 82.4	Weight (kg): 1.12
Fixture Material: Aluminum ELECTRICAL Lamp Type: LED Input Wattage (W): 34 Total Output Wattage (W): 34 Dimming: Non-Dimmable Input Voltage (V): 120 Lamp Voltage (V): 24 LED Color Temperature (°K): 3000 Max. Delivered Lumen (lm): 3710 Nominal Lumen (lm): 4500 CRI: >90 CRI Efficiency (%): 82.4	Weight (lbs): 2.47
ELECTRICAL Lamp Type: LED Input Wattage (W): 34 Total Output Wattage (W): 34 Dimming: Non-Dimmable Input Voltage (V): 120 Lamp Voltage (V): 24 LED Color Temperature (°K): 3000 Max. Delivered Lumen (lm): 3710 Nominal Lumen (lm): 4500 CRI: >90 CRI Efficiency (%): 82.4	Diffuser: opal
Lamp Type: LED Input Wattage (W): 34 Total Output Wattage (W): 34 Dimming: Non-Dimmable Input Voltage (V): 120 Lamp Voltage (V): 24 LED Color Temperature (°K): 3000 Max. Delivered Lumen (Im): 3710 Nominal Lumen (Im): 4500 CRI: >90 CRI Efficiency (%): 82.4	Fixture Material: Aluminum
Input Wattage (W): 34 Total Output Wattage (W): 34 Dimming: Non-Dimmable Input Voltage (V): 120 Lamp Voltage (V): 24 LED Color Temperature (°K): 3000 Max. Delivered Lumen (Im): 3710 Nominal Lumen (Im): 4500 CRI: >90 CRI Efficiency (%): 82.4	ELECTRICAL
Total Output Wattage (W): 34 Dimming: Non-Dimmable Input Voltage (V): 120 Lamp Voltage (V): 24 LED Color Temperature (°K): 3000 Max. Delivered Lumen (Im): 3710 Nominal Lumen (Im): 4500 CRI: >90 CRI Efficiency (%): 82.4	Lamp Type: LED
Dimming: Non-Dimmable Input Voltage (V): 120 Lamp Voltage (V): 24 LED Color Temperature (°K): 3000 Max. Delivered Lumen (Im): 3710 Nominal Lumen (Im): 4500 CRI: >90 CRI Efficiency (%): 82.4	Input Wattage (W): 34
Input Voltage (V): 120 Lamp Voltage (V): 24 LED Color Temperature (°K): 3000 Max. Delivered Lumen (Im): 3710 Nominal Lumen (Im): 4500 CRI: >90 CRI Efficiency (%): 82.4	Total Output Wattage (W): 34
Lamp Voltage (V): 24 LED Color Temperature (°K): 3000 Max. Delivered Lumen (lm): 3710 Nominal Lumen (lm): 4500 CRI: >90 CRI Efficiency (%): 82.4	Dimming: Non-Dimmable
LED Color Temperature (°K): 3000 Max. Delivered Lumen (lm): 3710 Nominal Lumen (lm): 4500 CRI: >90 CRI Efficiency (%): 82.4	Input Voltage (V): 120
Color Temperature (°K): 3000 Max. Delivered Lumen (lm): 3710 Nominal Lumen (lm): 4500 CRI: >90 CRI Efficiency (%): 82.4	Lamp Voltage (V): 24
Max. Delivered Lumen (lm): 3710 Nominal Lumen (lm): 4500 CRI: >90 CRI Efficiency (%): 82.4	LED
Nominal Lumen (lm): 4500 CRI: >90 CRI Efficiency (%): 82.4	Color Temperature (°K): 3000
CRI: >90 CRI Efficiency (%): 82.4	Max. Delivered Lumen (lm): 3710
Efficiency (%): 82.4	Nominal Lumen (lm): 4500
	CRI: >90 CRI
Efficacy (lm/w): 109.2	Efficiency (%): 82.4
	Efficacy (lm/w): 109.2



PROJECT	
ТҮРЕ	
NOTES	
QUANTITY	
DATE	





RATINGS AND CERTIFICATIONS

OPTICAL

Lamp Life (hrs): 50000

Certified By: CSA Certified to UL and CSA Standards IP rating: IP20

Zaneen Group Inc. © 2024, T 1800-388-3382, F 416-247-9319, www.zaneen.com

Available for International specifications by adding 'INT' at the end of the existing Model #. For assistance on 'custom' specifications, contact zteam@zaneen.com.

D

In a constant effort to supply the best product, we reserve the right to change specifications or materials without notice. The most recent specification sheets are found at zaneen.com

LEGEND

↓	floor-mounted	¥	pivotable	\circledast	special LED (upon request) RGB, RGBW, tunable, gold+, meat+, art+, fashion+
7	wall and ceiling: recessed and surface mounted	U	rotating	0	warm dim / natural dimming LED
Î	ceiling-mounted and wall-mounted	æ	illuminate tilted	Ø	rechargeable battery powered
\rightarrow	wall-mounted	T	color of suspension cable	<u></u>	fixture with natural vivid LED (upon request)
Y	omni-directional light distribution		length of suspension cable	CRI	color rendering index
	direct light distribution	Δ	reflector degree selection	€К	color temperature
X	direct/indirect light distribution	s s	super spot	LM	lumen (luminous flux)
$\mathbf{\overline{\mathbf{Y}}}$	indirect light distribution	*	lens	LM	efficacy (lumens per watt)
	asymmetric light distribution	Ð	lens pack	UGR	Unified Glare Rating (UGR) range from 5-40
Ä	aura light distribution	0	shine ring	318	marine grade (AISI 316 stainless steel)
R	round wall or ceiling cut-out	\odot	integrated shine ring with diffuser	٢	walk on
5	square wall or ceiling cut-out	Ð	free individual colors 01-29		drive on
d d	the supplied jig specifies the cutout dimensions	Ċ	individual colors: 00 (free of charge), 01-25 (extra charge)	DSC	Dark Sky Compliance
(++)	minimum distance (meters) lamp - object	۲	luminaire part to be colored (F1)	Ġ	Americans with Disabilities Act (less than 4" off the wall located between 27"-84" from floor)
£	recessed depth		luminaire part to be colored (F2)		lamp protected against explosion
↓	ceiling thickness in mm		luminaire part to be colored (F3)		blown glass using traditional methods by master glass blower
	ceiling thickness selection		luminaire part to be colored (F4)	(ه)	acoustic material
	dimmable DP (phase), DV (0-10V), DD (dali), DS (step-dim)		luminaire part to be colored (F5)		protection class l, protection insulation
<u>с</u>	included or excluded LED driver/transformer/ control gear		color of 3-circuit adaptor		protection class II, protection insulation
У	separately switchable	\odot	indirect diffuser		ETL Certified to UL and CSA Standards
シリ	sensor	D	direct diffuser	c (UL) us	UL Certified to UL and CSA Standards
	remote control	\odot	ball-proof (upon request)	<u>ج</u>	CSA Certified to UL and CSA Standards
2	available upon request	U	accessory	2	Certified for North American Standards

IP RATING

IP20	protected against ingress of solid bodies greater than 12.5mm (finger)
IP33	protected against ingress of solid bodies greater than 2.5mm protected against sprays of water up to 60 degrees from the vertical (rain)
IP40	protected against ingress of solid bodies greater than 1mm (wire) no protection against the ingress of moisture
IP43	protected against ingress of solid bodies greater than 1mm (wire) protected against sprays of water up to 60 degrees from the vertical (rain)
IP44	protected against ingress of solid bodies greater than 1mm (wire) protected against water splashed from all directions
1954	protected against limited ingress of dust (wet rooms/covered outdoor areas) protected against water splashed from all directions
IP65	protected against ingress of dust protected against jets of water
IP66	protected against ingress of dust protected against powerful jets of water or heavy seas
IP67	protected against ingress of dust protected against immersion of water between 15cm - 1m for 30 minutes
IP68	protected against ingress of dust protected against immersion of water under pressure for long periods

IK RATING

КОТ	protected against 0.14 joules impact (equivalent to 0.25kg mass dropped from 56mm above the surface)
КО2	protected against 0.2 joules impact (equivalent to 0.25kg mass dropped from 80mm above the surface)
КОЗ	protected against 0.35 joules impact (equivalent to 0.25kg mass dropped from 140mm above the surface)
КО4	protected against 0.5 joules impact (equivalent to 0.25kg mass dropped from 200mm above the surface)
КО5	protected against 0.7 joules impact (equivalent to 0.25kg mass dropped from 280mm above the surface)
КОб	protected against 1 joules impact (equivalent to 0.25kg mass dropped from 400mm above the surface)
IK07	protected against 2 joules impact (equivalent to 0.5kg mass dropped from 400mm above the surface)
КОВ	protected against 5 joules impact (equivalent to 1.7kg mass dropped from 300mm above the surface)
КО9	protected against 10 joules impact (equivalent to 5.0kg mass dropped from 200mm above the surface)
К10	protected against 20 joules impact (equivalent to 5.0kg mass dropped from 400mm above the surface)